Job Vacancy Report

New Brunswick - Q3 2022 (Jul to Sep 2022)



Vacancy Rate

4.7%


Relative to Q3 2021 ↑ 0.1 p.p.

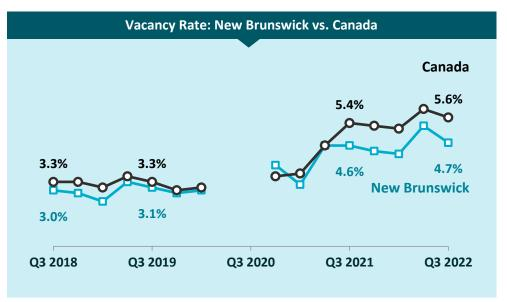
\$20.90

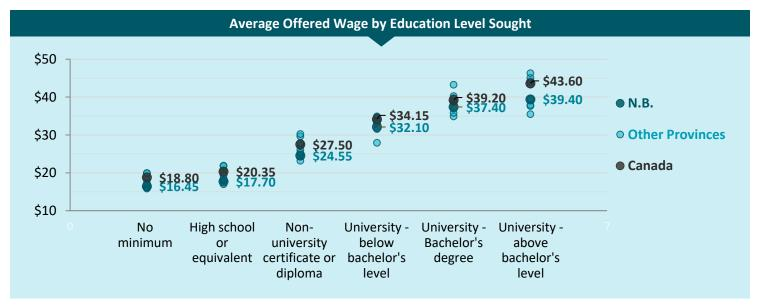
Unemployed Per Vacancy²

2nd Highest
Among the 10 Provinces

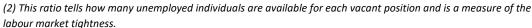
Q3 2021 Position 4th







(1) A job is considered vacant if it meets the following conditions: it is vacant on the reference date or will become vacant during the month; there are tasks to be carried out during the month for the job in question; and the employer is actively seeking a worker outside the organization to fill the job.





Vacancy Rate for Selected Industries

	New Brunswick		Canada
	Q3 2017	Q3 2022	(Q3 2022)
Agriculture, forestry, fishing and hunting	4.1%	5.2%	5.7%
Construction	1.3%	6.5%	7.0%
Manufacturing	3.3%	4.8%	4.9%
Retail trade	1.7%	4.4%	5.3%
Transportation and warehousing	2.2%	4.6%	5.7%
Finance and insurance	2.8%	2.4%	4.6%
Professional, scientific and technical services	5.4%	4.0%	5.1%
Educational services	1.0%	1.0%	1.9%
Health care and social assistance	2.4%	5.4%	6.3%
Arts, entertainment and recreation	1.8%	3.5%	5.1%
Accommodation and food services	3.8%	9.1%	10.1%
All other industries	1.9%	3.8%	4.9%

Vacancies by Occupational Group

	Vacancies in New Brunswick
Management	
Business, finance and administration	1,370
Natural and applied sciences	600
Health	2,295
Education, law and social, community & government services	1,250
Art, culture, recreation and sport	125
Sales and service	5,455
Trades, transport and equipment operators and related	3,195
Natural resources, agriculture and related production	370
Manufacturing and utilities	1,270





